



Getting started

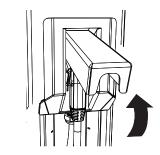
You must be a FLO member to use the charging stations. Go to **flo.ca/signup** to create an account.



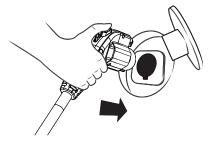
Locate a charging station online at **flo.ca/on-the-go** or with the FLO mobile app for iOS and Android.



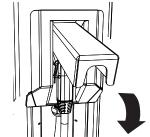
- 2 Activate the station:
 - Place your card on the reader;
 OR
 - Select the station in the FLO mobile app and press "Start a session".



Open the station's door and pull out the connector.



Plug the connector into your vehicle.
Charging will start immediately.



Once charging is complete, unplug the connector, replace it in its socket and close the door.